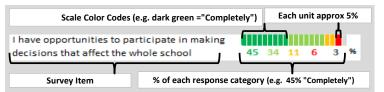
MY VOICE, MY SCHOOL

Parent/Guardian Survey 2015 Report

HOW TO READ THIS REPORT



GOODE HS

MEASURE SCORES

- Scores are calculated by aggregating the response items in that measure, giving more weight to those reponse items that are harder to agree with.
- Because schools are compared to other schools in the district, performance may be labeled "weak" despite having a majority of positive responses to individual items.

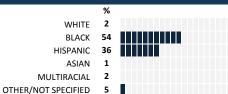


RESPONSE RATE

My School's Response Rate 50%

- Results not reported for schools with a response rate less than 30%.
- · Response rate estimated by dividing the school's April 2015 enrollment by total number of children parents report having at the school.

SURVEYED PARENT RACE



SCHOOL RECOMMENDATION

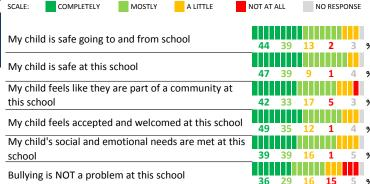
How likely are parents to recommend this school, on a scale of 1 to 10?

My School's Average Score

8.0

SCHOOL SAFETY

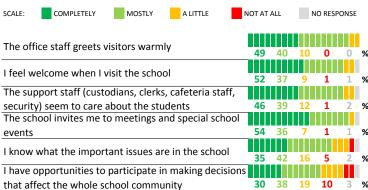
How much do you agree with the following statements about your child's school?



SCHOOL COMMUNITY

My School's Score	46	NEUTRAL
-------------------	----	---------

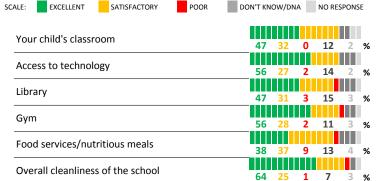
How much do you agree with the following statements about your child's school?



QUALITY OF FACILITIES

My School's Score	70	STRONG
-------------------	----	--------

How would you rate the quality of the following facilities at your school?



PARENT-TEACHER PARTNERSHIP

My School's Score	40	NEUTRAL

,						
How much do you agree with the following statemen	nts abou	ıt yoı	ır chi	ld's		
teacher?						
SCALE: COMPLETELY MOSTLY A LITTLE	NOT AT	ALL	N	IO RESF	ONSE	
The teacher(s) respects me						
The teacher(s) respects me		30	3	0	2	%
The teacher(s) does his or her best to help my child						
learn	61	33	4	0	1	%
The teacher(s) always has my child's best interest in						
mind	57	35	7	0	1	%
I am comfortable sharing my concerns with this						
teacher(s)	58	35	6	0	1	%
My child can learn a lot from this teacher(s)						
	55	38	4	1	2	%
My child will be more successful as an adult because						
of this teacher(s)	49	38	10	0	3	%
The teacher(s) let me know what they are working						
on in class	35	31	22	11	1	%
The teacher(s) contacts me personally to discuss my						
child (strengths, weaknesses)	33	25	20	20	1	%
The teacher(s) provides suggestions for how to						
support my child in school	34	30	22	13	1	%

ADDITIONAL ITEMS

How much do you agree with t	the following statements?
------------------------------	---------------------------

SCALE: COMPLETELY MOSTLY A LITT	LE NOT AT ALL NO RESPONSE	
I'm happy with my child's summer learning		
opportunities.	44 32 12 7 5 %	
I feel like grading practices in this school are fair	fair	
	46 42 8 1 3 %	
The children at this school respect the school staff	l staff	
	37 42 15 3 4 %	

Network - Network 10

School ID -610558 Office of Accountability

November 2015